





# Comparison among phenological monitoring methods on beech populations (*Fagus sylvatica* L.) of the Apennines

DEGLI STUDI DEL MOLISE

Roberta Proietti<sup>1</sup>, M. Cristina Monteverdi<sup>1</sup>, Serena Antonucci<sup>2</sup>, Vittorio Garfì<sup>3</sup>, Marco Marchetti<sup>3</sup>, Manuela Plutino<sup>1</sup>, Andrea Germani<sup>1</sup>, Cristiano Castaldi<sup>1</sup>, Ugo Chiavetta<sup>1</sup>

1. CREA, Research Centre for Forestry and Wood, Viale S. Margherita, 80 - 52100 Arezzo (Italy); 2. Università degli Studi del Molise, Dipartimento di Agricoltura Ambiente ed Alimenti, Via Francesco de Sanctis - 86100 Campobasso (Italy); 3. Università degli studi del Molise, Dipartimento di Bioscienze e Territorio, Contrada Fonte Lappone - 86090 Pesche (IS) (Italy); 4. Centro di Ricerca per le Aree Interne e gli Appennini (ArIA) Via Francesco de Sanctis - 86100 Campobasso (Italy)

roberta.proietti@crea.gov.it; mcristina.monteverdi@crea.gov.it; serena.antonucci@unimol.it; vittorio.garfi@unimol.it; marchettimarco@unimol.it; manuela.plutino@crea.gov.it; andrea.germani@crea.gov.it; cristiano.castaldi@crea.gov.it; ugo.chiavetta@crea.gov.it

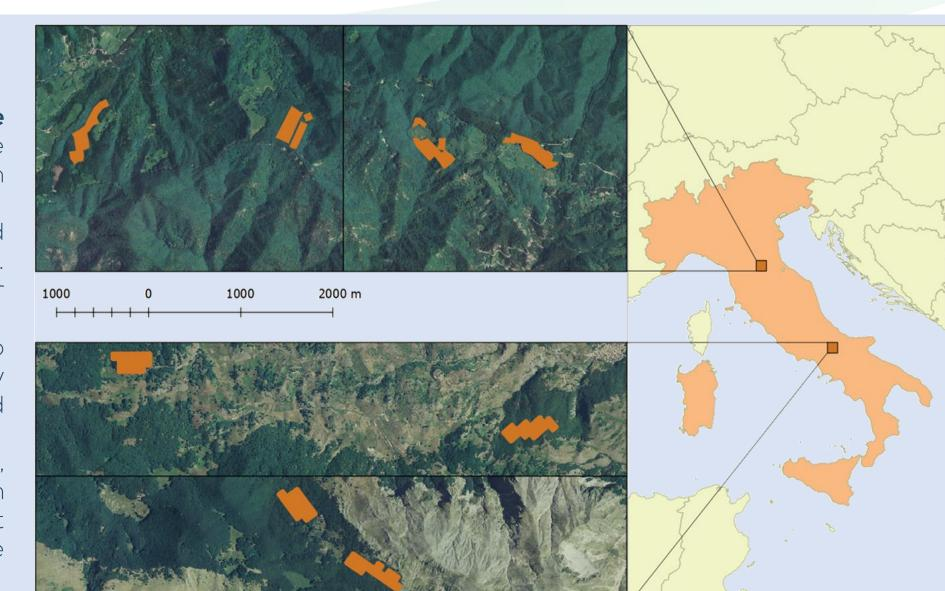
### Introduction

Forest populations are generally characterized by good level of phenotypic plasticity, an useful trait for survival, especially in relation to climate change, which requires plastic responses in relatively short term. This feature is linked both to wide distribution range of forest species and to the length of their biological cycle, that expose trees to continuous fluctuations of pedo-climatic characteristics and biotic communities present within

Phenological traits are adaptive, genetically controlled, but also influenced by environmental factors (air temperature, water availability and photoperiod). They can affect not only the duration of the growing season, but also the population fitness and the species distribution range. Phenological monitoring is therefore considered a valuable tool to study the effect of climate change on species and provenances, to define their resilience and to modelling their distribution range in the near future.

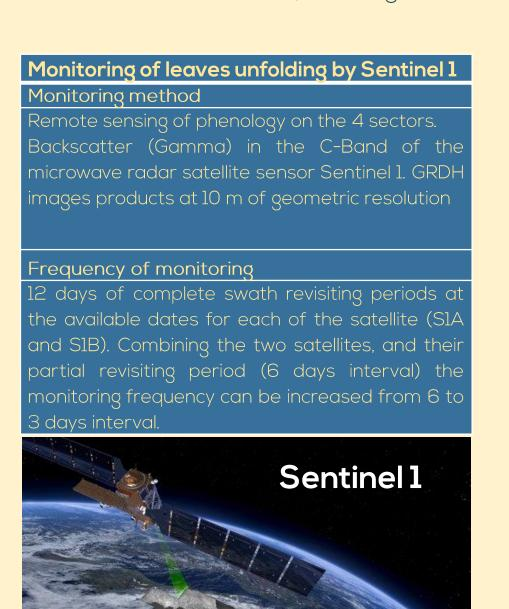
The Life15-CCA 000089 AForClimate Project aims to adapt the forest planning of beech forests to climate variability, defining methods able to measuring the climatic factors that predispose and may predict specific behaviors related to phenology, growth and resilience. Indeed, forestry practices can influence the evolutionary processes and adaptation of forests, promoting growth, natural regeneration, genetic diversity and therefore the species resilience.

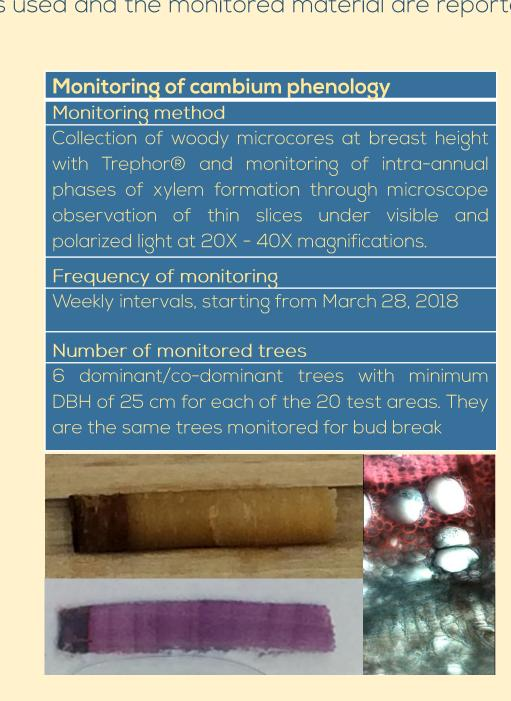
For these reasons during the project, starting from 2018, phenology is monitoring in two beech forests, the Giogo-Casaglia forest (Firenze, Toscana) and the Roccamandolfi forest (Isernia, Molise). Leaf and cambium phenology were monitoring comparing different methodologies, which consider different spatial and temporal scales, as scoring systems and remote sensing for leaf phenology, in order to define a method that improves the efficiency of monitoring in terms of quality of collected data, subjectivity of monitoring and economic sustainability. The following are the preliminary results related to the phenological monitoring carried out in spring 2018.

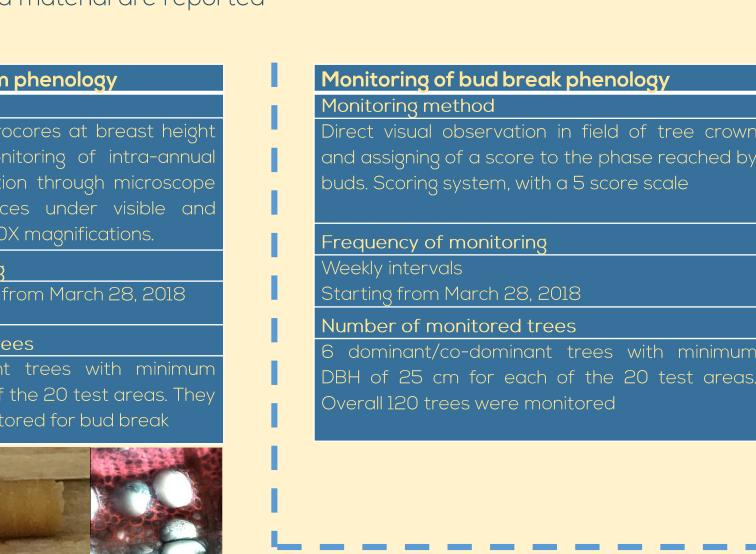



#### Methods and results


In each area the monitoring affected 4 site conditions, defined on the basis of exposure (northern and southern) and elevation range (high and low), and 20 test areas randomly distributed within these 4 sectors. In below tables both the different phenological methods used and the monitored material are reported

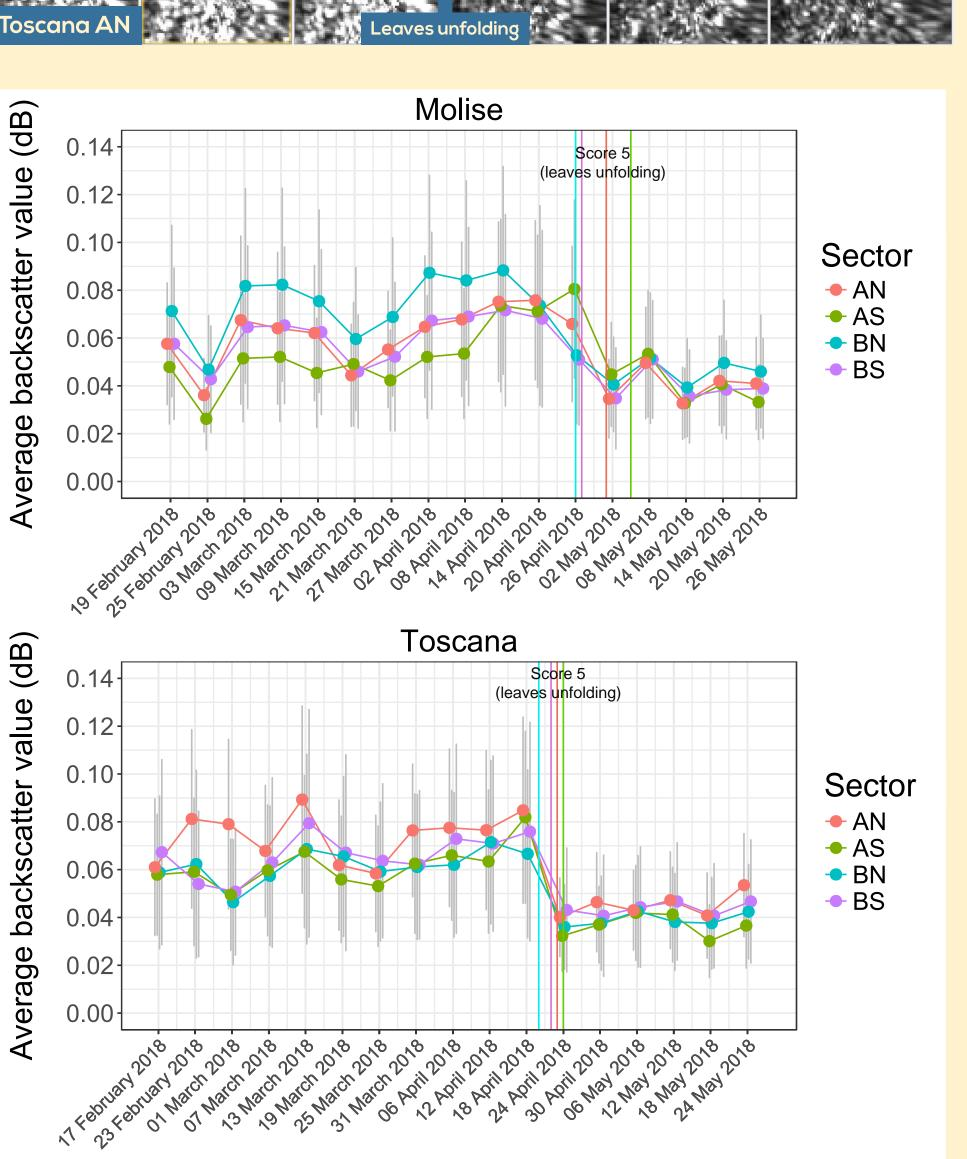


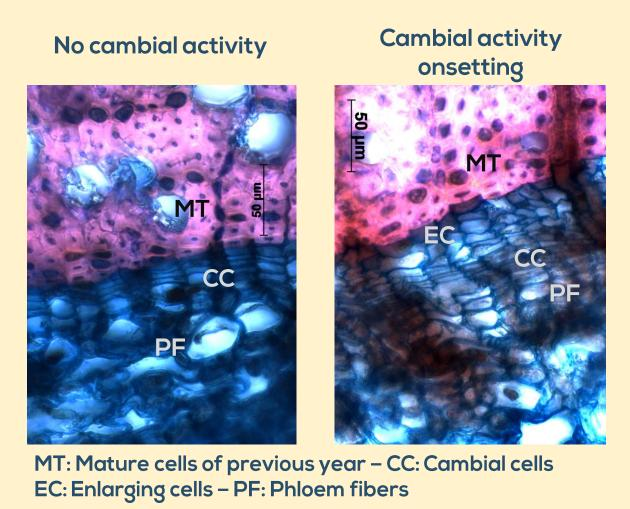


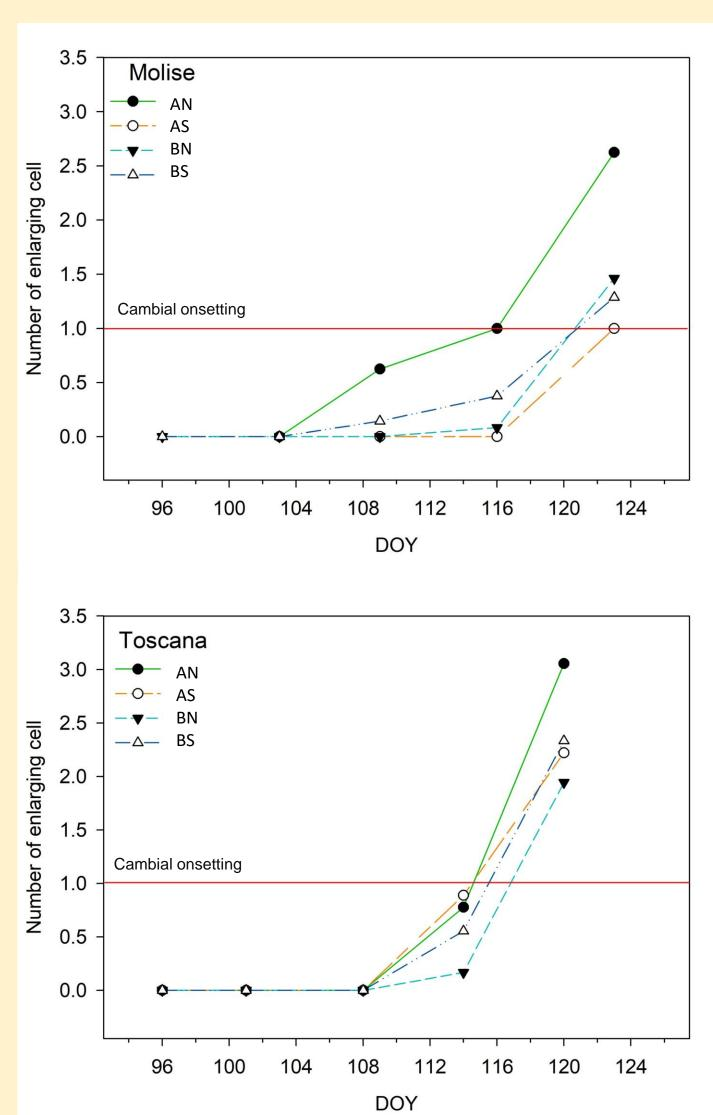













#### Leaves flashing Dates in Day Of the Year (DOY)

Aspect	Altitude	ID	Bud break (Score 3)		Leaves unfolding (Score 5)	
			Toscana	Molise	Toscana	Molise
North	High	AN	108	116	113	123
	Low	BN	106	109	110	116
South	High	AS	110	120	114	126
	Low	BS	108	109	112	117



## Highlights

- Lower altitudinal belt showed to be phenologically synchronised due to similar adaptive traits in similar ecological condition (contact with the Turkey oak higher belt).
- Higher altitudinal belt showed an early onsetting at the northern aspect compared with the southern one. This difference fade off until the complete leaves unfolding which tends to be synchronised.
- Wood radial increment (presence of enlarging cells EC) starts with the complete leaves unfolding (Score 5).
- Microwave remote sensing from Sentinel 1 proved to be an operative detection tool for leaves unfolding phase (Score 5) with a 6 days temporal accuracy and 10 m geometric resolution.
- It is necessary to link the complete flashing activity to environmental features and parametrize specific models. These models can be coupled with remote sensing data to realize a continuous remote monitoring of phenological phases.